



IMPROVE EDUCATION, IMPROVE LIFE.

EASY SCHOOL NET EVOLUTION MULTIMEDIA CLASSROOM CONTROL SOFTWARE PROFESSIONAL DIGITAL LANGUAGE LAB

for School ...



- Ease of use and flexibility are the main features of this software solution for classroom training;
- Classroom management: instruct, monitor, manage and interact with students both individually and in groups;
- ✓ Very high-quality audio and video transmission.



MAIN APPLICATIONS

- Informatics classrooms of each grade and level
- Professional Language Laboratories
- Training Centers



- EasySchool S.r.I., an Italian Company producing Multimedia Learning Systems since 1991
- Proud to represent the made in Italy of multimedia technology in the educational sector, delivering advanced and innovative products
- More than 22.000 installations Worldwide





WHY EASY SCHOOL NET EVOLUTION ?

Technical Reasons	Commercial Reasons
Simple and easy to use.	You are considered as our Company member.
Easy and fast installation	You can have a technical-commercial training at your Company completely free.
Excellent Audio Quality	No additional cost required to become our distributor
Excellent Video Quality	Competitive price with high profits margin.
High performances with a low-cost PC	Free products updates during our distributor contract with no annual costs
No additional hardware required.	Guarantee of technical and commercial support with modern equipment. (Remote Control and Live Chat)
Easy School runs on standard existing LAN and no need to buy expensive servers.	Immediate shipment of the goods.
Many innovative and unique features that competitors do not have.	A unique manufacturer to :
Additional optional Modules: DVR (Digital Labguage Lab) 12 AV Audio Video Digital Exam AV Analog	Classroom Control Software •Professional Digital Language Laboratory •Language Course •Interactive Board & Monitor Touch / VideoWall







Easy School Inferface – Teacher's main window

- Easy School Net Evolution [®] is a powerful software able to convert standard PCs into greatly interactive and multimedial tool for a high-performance classroom network.
- It is the first and unicque multimedia teaching network that can send to 12 Audio and Video simoultaneously in real-time, with a Professional Language module and Comparative-Active-Audio + Video on LAN/WLAN

EDOV SCHOOL OPEN SAVE SERVER SETTING MATERIAL	LIST FILE Digital Video Recorder 🛛 👄 😣
Lasy Version 13	TEACHING SELF LEARNING
Teacher	Zoom Teacher Zoom Student
0.42 0.43 0.43 0.51 1 2 3 4 5 6 7 8 9 0 ************************************	
> (1) (2) (0) (1) (1) (1) (1) (1) (1) (1) (1) (1) (1	BZuidmanie
1 2	CAPTURE COLLECT FILE SAVE FILE EDIT
0:0 0:12 0:16	Shadowing
	≥ Stu
Modalità Ripetizione	

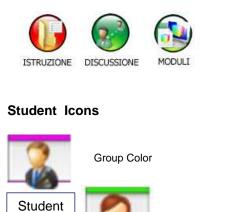
- Easy School Net Evolution ® far exceeds the performance of common hardwaretype networks, without being bound by wiring and external control units that limit the use of the Didactic Network and the Language Laboratory.
- The Product breaks down the walls of the class and allows its use also to other classes or other PCs within the institute, thanks to the innovative Audio-Video compression that distinguishes the product.
- The future is already present, the concept of Mobile Classes, alternative spaces, are absolutely achievable with extreme simplicity thanks to the use of EasySchool Net Evolution: it will allow you to use normal and portable computers or Windows Tablet in the whole area. You will have total control of the classes with great interaction between teachers and students of Audio-Video and Multimedia Testing and interactive resources.

EASY SCHOOL NET EVOLUTION Teacher Management Console

ULTIMEDIA

eas

MACRO AREA



TEACHER MAIN WINDOW

NETWORK



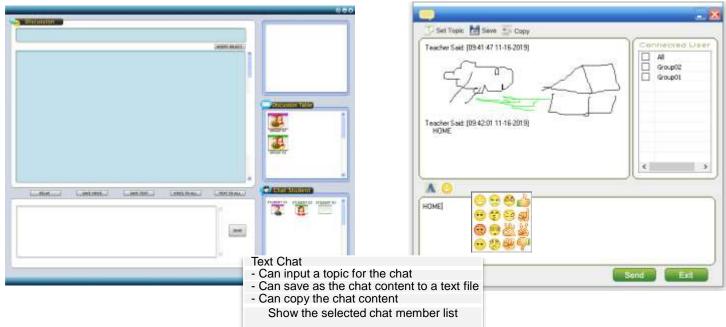
CHAT PANEL

Group TAB

NAME

GROUP DISCUSSION PANEL

Group01 : 0 Group02 : 0 Groip03 : 0 Group04 : 0



TOOL PANEL







easyschool

Auto start Teacher program when Windows starts



TIMEDIA

Group Tab Bar

NETWO

Show student icons in different tabs Display Group Name and Student numbers -Right-click tab for Group name and color update

Drag & drop student icon on top of the Group icon (add student into group)

TEACHER FEATURES

The functions in the graphic interface of the teacher are divided into three specifics MACRO-AREAS to make its use easy. With Easy School NET functions it is easy to control the class and create interactive lessons that will facilitate learning in a limited



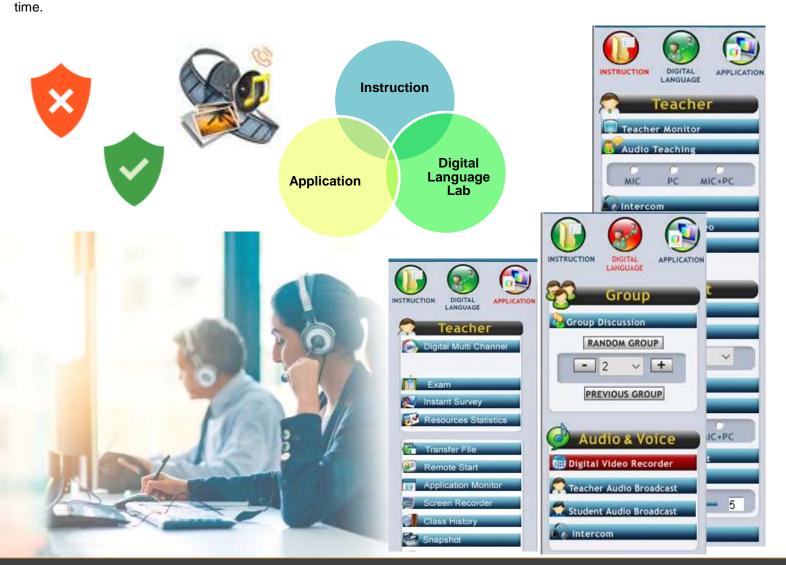
Tools for creating seating plan matching with classroom actual layout





ISTRUZIONE DISCUSSIONE

MODULI



EasySchool Srl – Zona Industriale San Cataldo Scalo – 93017 San Cataldo (CL) – ITALY – www.easyschoolsrl.com

NETWO

easyschool



TEACHER APPLICATION

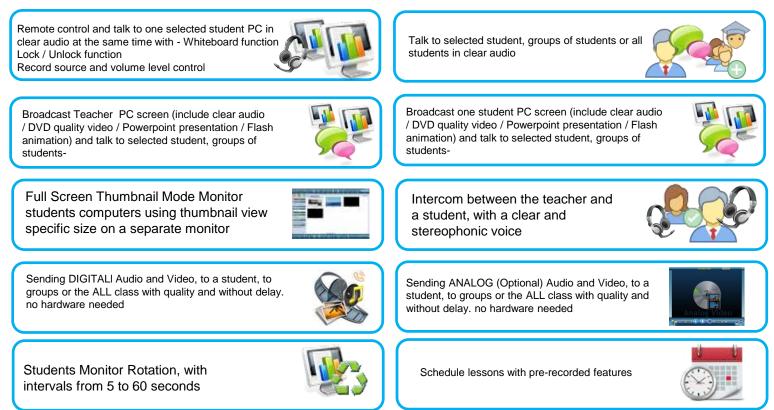


easyschool

LTIMEDIA



TEACHER INSTRUCTION



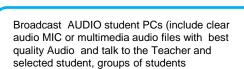
TEACHER DIGITAL LANGUAGE LAB & Group Discussion

Group Discussion with Freely Add / Delete student PCs in tables Freely Move student PCs from one table to another table by simple drag & drop



Broadcast Teacher AUDIO (include clear audio MIC or audio Files / DVD / Powerpoint presentation / Flash animation) and talk to selected student, groups of students.

Intercom between the teacher and a student, with a clear and stereophonic voice



Automatic group formation, with a number

of students per group selectable

DIGITAL VIDEO RECORDER (Optional) Active-Comparative Audio AACC (this Special is detailed in the following page)



RANDOW GROUP

- 2 V +

PREVIOUS GROUP



DIGITAL VIDEO RECORDER DVR (OPTIONAL)

asys



ULTIMEDIA NETWORK

HOD

GENERAL FEATURES

User-friendly and intuitive graphical user interface	Add / Delete bookmark function
Unicode compliant	All-bookmarks display function
Support Microsoft Windows	Playback speed control (from +5 to -5) function
2000/XP/2003/Vista/Windows 7 / 8 10	Auto Next function
AAC compliant	Playback Repeat function
One control window and four working windows	Playback Recap function
("Waveform"; "Video player; "Caption"; "Material List File")	Can Zoom Teacher and Student Video player
Two audio tracks ("Teacher" and "Student") with	independently
independent volume level control and	Control and Store record source and volume level
play/record/pause/stop buttons	settings on teacher PC
One voice graph for the student to view and compare	Control and Store different record source and volume
with the "Teacher" voice graph	level settings on student PC
Two working modes for "Teaching" and " Self-	Set and Store video input source and format
Learning"	Support USB web cam
One Open-Teach -Remote Record mode to teach with	Store the recorded "Material" track with bookmarked
media content file	voice and captioned video into a project file
One Capture-Teach-Remote Record mode to support	Remote Save students' recorded "Student" tracks as
PCI/USB capture devices for teaching with external	MP3 / WAV format files into student PCs selected
analog source media content	directory
Four Playback-Teach-Record modes ("Listen Material	Remote Collect and Save students' recorded
track AND Record Student track"; "Listen Material	"Student" tracks as MP3 / WAV format files into
track AND Listen Student track"; "Listen Material track	teacher PC
BEFORE Record Student track"; "Listen Material	Remote close student digital recorders
track BEFORE Listen Student track") with independent	Automatic Insert start & end time into Caption List for
buttons	a highlight section on the "Material" track
Display media content file information (name / time /	Playback by clicking on a selected caption in the
bookmark)	Caption List.
Zoom / Reduce waveform function	Playback by highlight a section on the "Material" track
Support multiple formats : DVR Project Files, MPEG,AVI, MPG	Playback by clicking on a selected file in the Material
Wmv,Wma , SwF, WAW, MP3	File List



DIGITAL MULTI CHANNEL Module (Optional)

It allows sending in real-time up to 12 Audio-Videos to individuals, groups, different groups of students simultaneously.







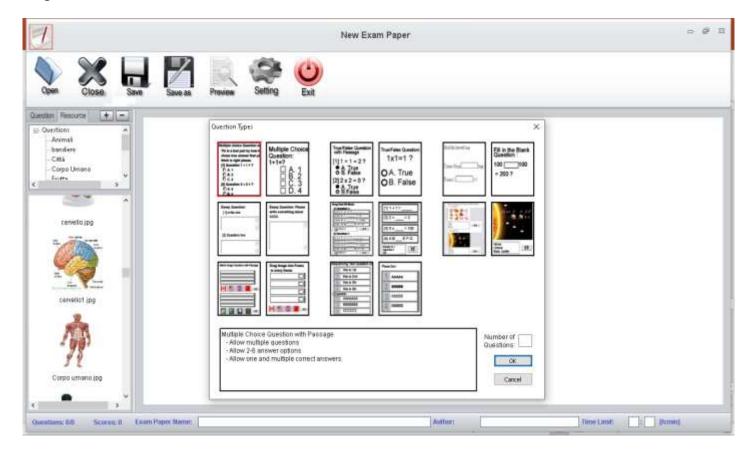
It will be possible to send DVDs, CDs or Multimedia Audio-Video files easily: simply select the students with the mouse and drag them onto the window: eg Video1, Video2 ... then click inside the "Video" window and select up to 12 different Audio, Video or DVD files to transmit. Students will receive all selected media simultaneously in realtime, with stunning Audio-Video quality!



EXAM Module (Optional)

Multimedia Test Module Exam EVO

Every teacher can create professional tests, with extreme simplicity. The preparation of the test is followed step by step with visual examples that facilitate and prevent errors during creation.



The diffusion of the Multimedia Test, with an assigned time limit, with written contents, images, audio or video that contribute to the demand, makes the tests in the classroom stimulating.

Furthermore, the questions can be enriched with multimedia contents that the student can individually activate:

- Images
- Video clips
- Audio

The tests created may contain:

Multiple choice questions (A, B, C, D, E E F) Questions True / False Question YES / NO Questions for understanding "White" questions Inserting the images of your choice Ascending and descending order Image background with a choice of correct answers to match the indicated box. easyschool

EASY SCHOOL NET EVOLUTION



Analog Video Player) (Optional)

Real-time Broadcast external analog sources media content (such as VCD, DVD, VHS player, TV, etc) to selected student, groups of students or all students PCs with Independent Control of video playback sizes (Stretchable window / Full) for teacher PC and student PCs Real-time Store the analog source media content as MP3 / WMA format file Set and Store video input source and format

Control and Store record source and volume level settings.



DIGITAL AUDIO VIDEO 1 CHANNEL



Real-time Broadcast digital sources media content (such as VCD, DVD, VHS to selected student, groups of students or all students PCs with

Independent Control of video playback sizes (Stretchable window / Full) for teacher PC and student PCs

Control and volume level settings.

Set and Store video input source and format

All Supported Files (*.dat,*.mpg,*.mpeg,*.mp4,*.avi,*.wmv,*.asf,*.rm,*.rmvb,*.mov,*.qt,*.vob) All Supported Files (*.dat,*.mpg,*.mpeg,*.mp4,*.avi,*.wmv,*.asf,*.rm,*.rmvb,*.mov,*.qt,*.vob) MPEG Files (*.dat,*.mpg,*.mpeg,*.mp4) AVI Files (*.avi) Windows Media Files (*.wmv,*.asf) RealVideo Files (*.rm,*.rmvb) QuickTime Files (*.mov,*.qt)

MPEG2 Files (*.vob) All Files (*.*)





Student Main Window Vertical Mode



A

NE

TW

easyschool

ULTIMEDI



Operating System: Windows XP, Windows 7/ 8 / and 10 - 32 and 64 bit Microsoft Direct X 9.0 or above Microsoft Media Player 10.0 or above Network:100/1000Mbps switch

Teacher PC

Processor:	Pentium i3 or higher processor (recommended)
RAM:	4 GB for 32 bit systems or 8 GB for 64 bit systems
Space on Hard Disk:	16 GB for 32-bit systems, 32 GB for 64-bit systems
Video Card:	DirectX 9 or later with WDDM 1.0 driver
Display :	1024x768 or higher (recommended)
Audio Card:	Full duplex sound adapter compatible with AC 97/ HD Audio with stereo mix enabled

Students PCs



Processor:	1 gigahertz (GHz) or higher processor (recommended)
RAM:	2 GB for 32 bit systems or 4 GB for 64 bit systems
Space on Hard Disk:	16 GB for 32-bit systems, 32 GB for 64-bit systems
Video Card:	DirectX 10 or higher (recommended) / WDDM 1.0
Display :	800x600 - 1024x768 or higher (recommended)
Audio Card:	Full duplex sound adapter compatible with AC 97/ HD Audio with stereo mix enabled

Authorized Retailer:



